


## What is ViewSonic Education?

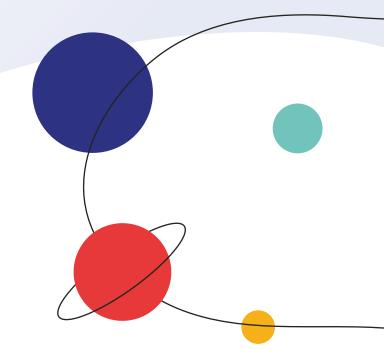
### Visual solutions for learning spaces

ViewSonic has decades of experience helping the world see the difference between the ordinary and the extraordinary.

For educators and learners, this has meant unparalleled clarity in high-quality visual displays. From early PC-era monitors to advanced ViewBoards, we have been a part of multiple generations of learning.

And in the changing landscape of education for a more connected world, ViewSonic is leading the way into a brighter future for this generation and those that will follow.





## **Our Purpose**

We are dedicated to shaping the future of the educational landscape by solving real problems. Through innovation, purpose-built products, and people-orientated services, we promise to find the solutions together.



#### **Digital Transformation in Education**

ViewSonic understands the need for hybrid learning. We are building the hardware and software that will merge face-to-face teaching with digital media and new technologies.

#### **Comprehensive Solutions**

We provide educators in the digital age with the tools they need to engage and empower learners of all ages in the classrooms, auditoriums, or personal workstations.

#### **Technology Created for People**

We understand that one size does not necessarily work for every situation. We will work with institutions to align, develop, plan and implement holistic solutions.



#### ViewSonic's 4 Pillars of Success



#### Hardware

From ViewBoards to monitors and projectors to video walls, ViewSonic's hardware offerings cover the full spectrum of visual solutions for the modern connected classroom.



#### Software

The myViewBoard software suite has all the necessary tools for educators to prepare and present their lessons, and also encourage seamless student participation —face-to-face, online, or simultaneously.



ViewSonic's array of solutions are ideal for modern education and its next steps.

The full spectrum of solutions connects educators and learners seamlessly in both synchronous and asynchronous learning both in person and remotely.

From classroom displays like ViewBoards and wireless presentation displays to desktop and portable monitors, ViewSonic Education is putting decades of experience as a visual solution provider to work for students, teachers, school administrators, and IT professionals to elevate learning outcomes.



#### Resources

Get certified with ViewSonic education solutions or make use of our extensive Original Content and Insights libraries to make the most of your hybrid learning setup.




#### Support

Beginning-to-end support for your education solution starts with extensive documentation, comprehensive warranties, and expert advice from experienced EdTech professionals.

## The Way We Learn Has Changed...

The COVID-19 pandemic accelerated the inevitable. A digital-first approach to education is more than the new normal: it's the new minimum.


But the experience of many educators is that something is lost in purely online learning that can only occur in true face-to-face teaching. A hybrid learning approach is the only way to fully tap into a holistic solution and future-proof learning.



#### We need:

- FLEXIBILITY OF TIME, PLACE, AND STYLE
- · ACCOMMODATIONS FOR STUDENTS WITH SPECIAL NEEDS
- SUPPORT FOR THE FULL SPECTRUM OF EDUCATIONAL TOOLS
- · SCALABLE SOLUTIONS THAT TRANSCEND CULTURE AND GEOGRAPHY





## ... So We Adapt the Ways We Teach

Modern educational landscapes require a re-imagining of education spaces. We need our schools and homes to be less rigid and more responsive to a wider variety of teaching and learning needs.

ViewSonic's selection of displays and productivity software is uniquely suited to connecting educators and learners anywhere with the best possible education experiences.

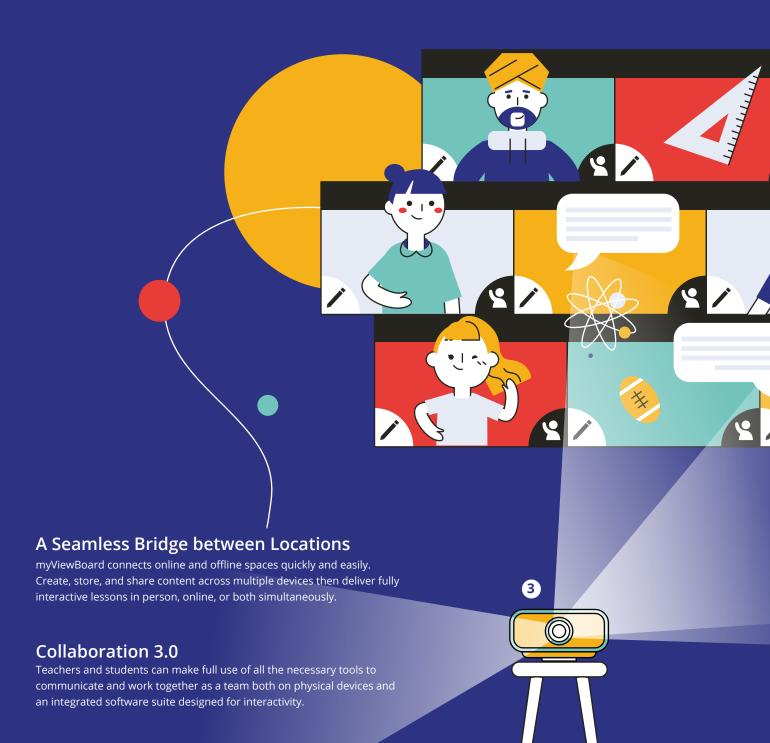
#### ViewSonic's hybrid learning

- HIGH-QUALITY DISPLAY SOLUTIONS TO SUIT ANY SPACE
- · A CLOUD-BASED PRESENTATION AND PRODUCTIVITY SOFTWARE
- · ORIGINAL CONTENT AND LESSON PLANNING TOOLS
- A ROBUST NETWORK OF SUPPORT RESOURCES

## **The Hybrid Learning Classroom**

#### An emerging future of connected classrooms

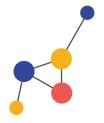
The modern classroom requires unprecedented flexibility. Bridging the gap between physical and virtual learning spaces is a massive undertaking that needs the right technology in multiple locations.



#### A 360° View of Learning

Visually connect with students in the room and at a distance through a variety of strategically placed displays designed to keeps learners and educators connected to the course material and each other.






#### Featured Solution Alternative Products

1	ViewBoard 86" (ViewBoard 52 Series)	ViewBoard 86" (ViewBoard 50 Series or WPD Series)
2	Slot-in PC (VPC) (VPC16/17)	Built-in Android OS or NMP760
3	ViewSonic Projector	LED Video Wall or WPD Series
4	Touch Display (TD Series)	Portable Touch Display (TD1655) Productivity Monitor (VG Series)
5	myViewBoard Suite	
6	ViewDirector	
7	VB-Cam	

## **Teaching from Home**

#### Prepare and present from wherever you need to be

Teaching from home presents many challenges to educators, but innovations in communication and display technology bring remote education closer than ever to recreating the classroom experience from anywhere.




#### Your Whiteboard at a Desktop Scale

Personal interactive displays equipped with the myViewBoard suite bring a whiteboard to you wherever you go with the power of the cloud. Easily create and share lessons to teach on any myViewBoard connected display.

#### A Better Connection with Your Students

See your students and their online work more clearly with high-quality displays with built-in screen management, dedicated virtual classroom workspaces, and additional technology integrations.



1	Touch Display (TD Series)	Portable Touch Display (TD1655)	
2	Productivity Monitor (VG Series)	Entertainment Monitor (VX Series)	
3	myViewBoard Suite		
4	VB-Cam		
5	Wireless microphone		10

### **Learning from Home**

#### Making where you live a connected learning space

Hybrid learning has blurred the line between the home and the school. The exact blend of remote and face-to-face learning would depend on the individual or the course structure, so remote learners need a personal setup versatile enough to accommodate any user's needs.



#### **Eye-friendly and Ergonomic Screens**

Reduce eye strain and soreness with ViewSonic monitors' high-resolution screens, blue-light filters, flicker-free technology, and fully adjustable ergonomic stands.\*

#### A Screen for Every Student

Each learning setup is different based on space, technical requirements, and learners' individual needs. Luckily, there is monitor to match the size, specifications, and resources of every student.

#### A Visual Solution for Interactive Lessons

ViewSonic's personal offerings range from writing devices and portable monitors to both touchscreen and non-touch high-resolution desktop monitors for a larger collaborative education experience.





	reactive Solution	Aiternative Froducts
1	ViewBoard PenDisplay	ID700
2	Essential Monitor(VA Series)	Entertainment Monitor(VX Series)
3	myViewBoard Suite	
4	VB-Cam	
5	Wireless microphone	12

## myViewBoard Ecosystem

#### An education software suite built with teachers in mind

Seamlessly make education digital with a set of software tools made for communicating quickly and easily from any device to any audience face-to-face, remotely, or in a hybrid learning environment.



#### myViewBoard Whiteboard (Online, Android, Windows)

Your digital whiteboard to easily prepare, present, and drive participation in-class or remotely

#### **Prepare**

Develop multi-media, interactive content directly in myViewBoard or import existing lessons to simplify lesson planning for a seamless start. Then save your lessons for later or share with your colleagues.

#### **Present**

Create engaging lessons on the fly with a digital whiteboarding software with full access to all the media the web has to offer. Or load pre-made content from the cloud and get down to teaching right away.

#### **Participate**

Open up lessons for greater collaboration with software tools built for sharing media, interacting with content, and even syncing your presentation across multiple platforms and locations for wherever your students are.

# More Tools for Teaching



Clips

#### myViewBoard Clips

Video assisted learning tool for easy lesson development with over 2 million curated, safe, and certified videos for an inclusive education environment



Classroom

#### myViewBoard Classroom

Classroom flexibility, engagement, and collaboration for anywhere

# A Holistic Software Solution

myViewBoard also includes tools for system administrators, curriculum designers, and school leadership



Manager

Web-based device management solution



Live

Broadcasting application of your digital whiteboard screen to a social network's livestreaming service\*



**Display** 

A dongle-free wireless presentation solution with no download required



**Record** 

Screen recording application digital whiteboards\*



Companion

Mobile app for efficient myViewBoard navigation and management

\*Currently only available on Android



## Schedule a Demo Today

Want to know more?
Let one of our experts walk you through the hybrid learning solution with a live demo.

### About ViewSonic

ViewSonic has been an audio-visual leader worldwide for more than three decades. We firmly believe that we can partner with educators to achieve sustainable success and better learning outcomes.

Our considerable experience has taught us a great deal about the real-life challenges and needs of people we work with.



Proven track record
2000+
quality awards



**80+**R&D Personnel worldwide



Global market leader

100+
countires worldwide



Established reputation **30**years of experience













Global Headquarters: Brea, California, USA Regional Headquarters:London, Taipei, Shanghai, & 46 offices worldwide Products sold in over 100 countries

Find out more at:

www.viewsonic.com / education www.myviewboard.com www.manuals.viewsonic.com / www.wiki.myviewboard.com

